



23rd February, 2024

The National Stock Exchange of India Limited Exchange Plaza, 5th Floor Plot No. C/1, G Block Bandra Kurla Complex Bandra (E)

Mumbai- 400 051

NSE Symbol : HAVELLS

BSE Limited
Phiroze Jeejeebhoy Towers
Dalal Street
Mumbai- 400 001

Scrip Code: 517354

Sub: Intimation under Regulation 30 - Carbon Disclosure Project (CDP) Rating

Dear Sir,

In terms of Regulation 30 and other applicable provisions of the SEBI (Listing Obligations and Disclosure Requirements) Regulations, 2015 read with corresponding circulars and notifications issued thereunder, the Company viz. Havells India Limited, furnishes its CDP (Carbon Disclosure Project) Rating Report in the areas of "Climate Change" and "Water Security".

The Rating Reports are attached herewith.

This is for your information and records.

Thanking you.

Yours faithfully,

for Havells India Limited

(Sanjay Kumar Gupta) Company Secretary

Encl: As above







CDP SCORE REPORT - CLIMATE CHANGE 2023



Havells India

Region Asia

Country/Area India

Questionnaire General

Activity Group Metal products manufacturing

The CDP Score Report allows companies to understand their score and indicate which categories require attention to reach higher scoring levels. This enables companies to progress towards environmental stewardship through benchmarking and comparison with peers, in order to continuously improve their Climate Change governance. Investors will additionally receive a copy of the CDP Score Report upon request. For further feedback please contact your account manager or your key CDP contact.

Your CDP score

Average performance





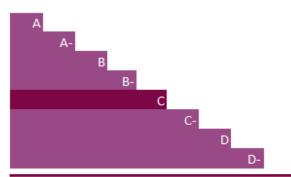




Metal products manufacturing Asia

Global Average

UNDERSTANDING YOUR SCORE REPORT



Havells India received a C which is in the Awareness band. This is the same as the Asia regional average of C, and the same as the Metal products manufacturing sector average of C.

Leadership (A/A-): Implementing current best practices

Management (B/B-): Taking coordinated action on climate issues

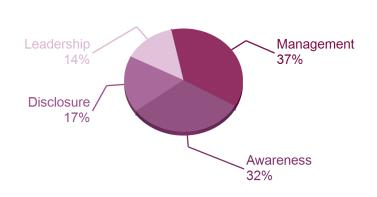
Awareness (C/C-): Knowledge of impacts on, and of, climate

Disclosure (D/D-): Transparent about climate issues

ACTIVITY GROUP PERFORMANCE

Metal products manufacturing

Your company is amongst 32% of companies that reached Awareness level in your Activity Group.



A sample of A-list companies from your Activity Group:

Aisin Corporation

Elsan Elektrik Gereçleri San. Tic. A.Ş

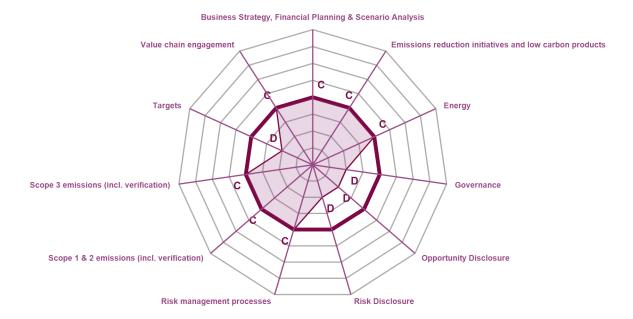
Ingersoll Rand Inc.

^{*}Please note that the peer group average scores are compiled with only investorrequested company scores

CDP SCORE REPORT - CLIMATE CHANGE 2023



CATEGORY SCORES



If a company scored a C or below, they will not have been scored for Management or Leadership points (the dark purple line represents this).

Please download the 'CDP Scoring Introduction' for more information.

CATEGORY SCORES BENCHMARKING





Scenario analysis Yes, qualitative

Each category score in the bar chart represents the progression within each scoring level. Some categories have not been included for category score breakdown as either not enough questions feed into these categories to give a representative score or they are not scored at both Management and Leadership levels. Scoring categories are groupings of questions by topic. They are sub-groups of the 2023 questionnaire modules and are consistent across all sectors. Weighting applied to each category varies across sectors to highlight the areas most important to environmental stewardship in specific sectors.

To find out more about category weightings for each sector, please download the 'CDP Scoring Categories and Weighting' documents.

CDP SCORE REPORT - WATER SECURITY 2023



Havells India

Region Asia

Country/Area India

Questionnaire General

Activity Group Metal products manufacturing

The CDP Score Report allows companies to understand their score and indicate which categories require attention to reach higher scoring levels. This enables companies to progress towards environmental stewardship through benchmarking and comparison with peers, in order to continuously improve their Water governance. Investors will additionally receive a copy of the CDP Score Report upon request. For further feedback please contact your account manager or your key CDP contact.

Your CDP score

Average performance





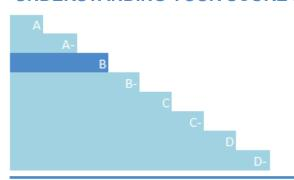




Metal products manufacturing Asia

Global Average

UNDERSTANDING YOUR SCORE REPORT



Havells India received a B which is in the Management band. This is higher than the Asia regional average of C, and higher than the Metal products manufacturing sector average of C.

Leadership (A/A-): Implementing current best practices

Management (B/B-): Taking coordinated action on water issues

Awareness (C/C-): Knowledge of impacts on, and of, water issues

Disclosure (D/D-): Transparent about water issues

ACTIVITY GROUP PERFORMANCE

Metal products manufacturing

Your company is amongst 33% of companies that reached Management level in your Activity Group.



A sample of A-list companies from your Activity Group:

There are no A-List companies in your Activity Group. View the <u>full_global A List</u>

^{*}Please note that the peer group average scores are compiled with only investor-requested company scores

CDP SCORE REPORT - WATER SECURITY 2023



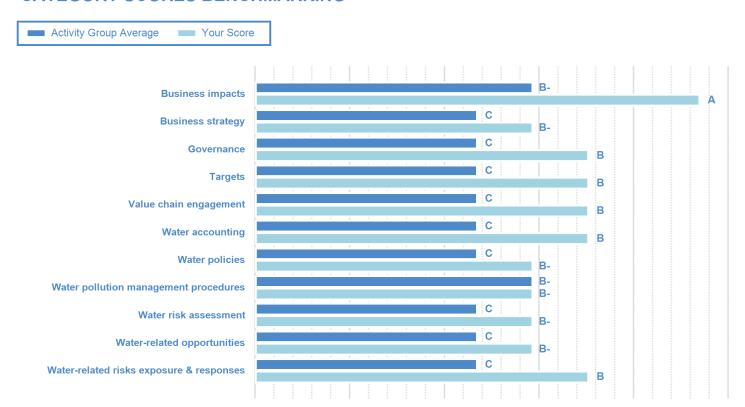
CATEGORY SCORES



If a company scored a C or below, they will not have been scored for Management or Leadership points (the dark blue line represents this).

Please download the 'CDP Scoring Introduction' for more information.

CATEGORY SCORES BENCHMARKING



Each category score in the bar chart represents the progression within each scoring level. Some categories have not been included for category score breakdown as either not enough questions feed into these categories to give a representative score or they are not scored at both Management and Leadership levels. Scoring categories are groupings of questions by topic. They are sub-groups of the 2023 questionnaire modules and are consistent across all sectors. Weighting applied to each category varies across sectors to highlight the areas most important to environmental stewardship in specific sectors.

To find out more about category weightings for each sector, please download the 'CDP Scoring Categories and Weighting' documents.